

MERCER III 72" x 36" Drop-In Acrylic Tub

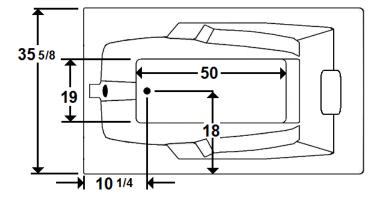


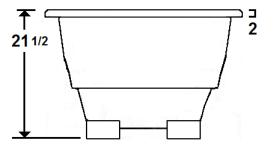
Features

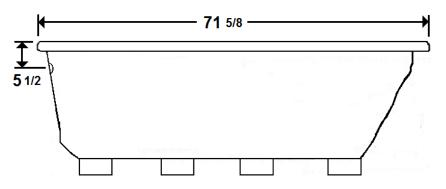
- Constructed of high-gloss durable acrylic
- Pillow included
- Pre-leveled base for easy installation
- Can be installed as an undermount
- Textured floor
- Heater available LM305
- Mood light available LM522
- Made in the USA



All dimensions are +/- 1/2" and subject to change without notice Confirm specifications before installation







Technical Information

- Cut-Out Dimensions: 69 5/8" x 33 5/8"
- Weight: 110 lbs.
- Water Depth to Overflow: 15"
- Water Capacity: 71 gal.
- Sump Dimension: 50" x 19"

Electrical Requirements (If ordered)

- (Optional) LM305 Heater: 12.5 Amps
- Dedicated GFCI's required for each option

MERCER III

Acrylic Tub

This Traditional style drop in tub includes a sloped backrest, integral arm rests and removable pillow. Other standard features include a textured floor, and premium reinforcement. This tub is made in the USA and is available in white, bone, biscuit, almond, and linen.

Laurel Mountain enables you to enhance your bathing experience by offering a broad range of options to customize your bath. The options available on this bath are shown below.

AVAILABLE OPTIONS & UPGRADES

For Pricing, visit the "Help" page at <u>www.laurelmountainwhirlpools.com</u>. Download the Price book. For pictures and descriptions of options, go to <u>www.laurelmountainwhirlpools.com</u> and click "options" tab found at the bottom of the website.

Therapeutic

LM305 12.5 Amp Water Heater (120V)

LM522 Chromatherapy

Accessories

CABLE OPERATED DRAINS		8" GRAB BARS
LM200 Chrome	LM210 White	LM230 White
LM201 Brushed Nickel	LM211 Biscuit	LM231 Biscuit
LM202 Bronze		

Design / Construction

LM540 Tile Flange (RH)	LM542 Plastic Flange	LM555 Skirt (RH drain)
LM541 Tile Flange (LH)		LM556 Skirt (LH drain)

INSTALLATION

Install this unit according to the Owner's Manual. The Owner's manual can be found by visiting the "Help" page at <u>www.laurelmountainwhirlpools.com</u>. Select "Installation" on the right side of the page. Then click on the "Colony Owner's Manual".